

Contents

05	Introduction
06	Exterior
08	Interior
10	Technology
13	IQ.DRIVE
16	Colours & Upholster
18	Accessories
20	5 Year Warranty
21	Volkswagen Choice
22	Specification Highlig





Arteon Art hits the road

Volkswagen's exciting Arteon range offers ample proof that a vehicle can have it all. With its timelessly elegant styling, assured performance and outstanding range of safety and driver assistance technology, the Arteon delivers a unique and thoroughly compelling driving experience.

An exciting addition to the range, the Arteon Shooting Brake wagon combines precision with a wonderfully spacious interior to make it a truly versatile performer. It joins the upgraded Arteon fastback in a model line-up that's bound to impress. Both models are available with your choice of the newly introduced 140TSI engine or more powerful 206TSI engine with 4MOTION.

Both the Arteon and Arteon Shooting Brake captivate upon first glance, with their sweeping lines and carefully considered design details such as 3D effect LED tail lights. The sophisticated aesthetic continues inside the vehicles' cabins, which reveal a sporty dashboard design, comfortable Nappa leather-appointed seats* and a choice of 30 interior ambient lighting colours to set the perfect mood.

The Arteon range bristles with standard inclusions. Volkswagen's clever IQ.DRIVE[^] package uses Travel Assist technology to allow semi-autonomous driving across a range of speeds. Steering wheel buttons provide haptic feedback and are pressure sensitive for greater setting control. Touch climate controls are similarly responsive, with driver and passengers in both front and rear seats able to make fine adjustments to fan and temperature settings.

Digital Cockpit Pro puts the driver at the centre of the action, while the Discover Pro navigation system with thrilling Harman Kardon Premium audio injects fun into every drive. And nothing beats a light-filled cabin with expansive views of surrounding scenery, made possible by the Arteon's optional panoramic sunroof with automatic wind deflector and electronic blind.

Whether it's taking a short trip to the shops or embarking on a grand countryside tour, the latest Arteon range provides the perfect mix of performance, refinement and sheer driving pleasure.

* Leather appointed seats have a combination of genuine and artificial leather, but are not wholly leather

^ Safety technologies are designed to assist the driver, but should not be used as a substitute for safe driving practices.

Exterior

Volkswagen's latest Arteon and Arteon Shooting Brake exude understated style and confidence. With contemporary body shapes and eye-catching design cues, you'll be the envy of your family and friends when you drive one. Both vehicles make bold design statements thanks to a distinctive front grille with sweeping horizontal lines that integrate seamlessly with powerful IQ.LIGHT matrix LED headlights. From front to rear, the Arteon and Arteon Shooting Brake have been crafted to slip through the air with aerodynamic precision – curves and lines have been carefully considered and all work in harmony. The vehicles' contoured profiles are complemented by 19" Chennai alloy wheels in the 140TSI Elegance variant and 20" Nashville alloy wheels with striking angled spoke design in the 206TSI R-Line.

The Arteon range looks just as impressive from the rear, with LED-design tail light clusters that look like nothing else on the road. The LED elements produce a 3D effect when illuminated and have a welcome animation when the car is unlocked. These lights work in combination with dynamic turn indicators to produce a cohesive and thoroughly appealing tail light assembly.

The tail lights aren't the only clever technology to be found around the Arteon. The Easy Open and Close tailgate takes the hassle out of accessing the boot space, while power folding mirrors with surround lighting and memory are practical and simple to use.

Volkswagen's R-Line vehicles are synonymous with sporty design, so it's no surprise the 206TSI R-Line should exhibit a number of subtly aggressive design features. Distinctive R-Line front and rear bumpers set the 206TSI R-Line apart from the 140TSI Elegance model, as does the prominent dual chrome exhaust trim at vehicle rear.





Interior

The Arteon and Arteon Shooting Brake's sleek exterior aesthetic is brought inside the cabin, where every consideration has been given to comfort, style and practicality.

At the heart of the vehicles' appealing interior is an updated cockpit design that cleverly integrates each of its parts into a cohesive, eye-catching whole. Broad 'Silver rise' aluminium inserts span the dashboard and merge neatly with the door trim, while ambient lighting in the dashboard and door panels (up to 30 colours available) provide a fully immersive cabin colour experience.

A moulded steering wheel provides full confidence and control. It's a high-tech instrument in its own right, with 'touch' buttons that offer haptic feedback in the form of minor vibrations when a selection is made.

The same convenience is offered by the Arteon range's Air Care 3-zone climate control, with fan speed and temperature settings that can be easily adjusted with a slight push or finger slide. For the first time in the Arteon range, climate controls with clever 'touch' technology are available in the rear.

The 140TSI Elegance model features an exclusive seat design that incorporates 12-way adjustment and seat ventilation for driver and front passenger. The 206TSI R-Line, meanwhile, offers heated and 14-way electric front seats with an integrated headrest, as well as driver massage, easy entry and memory function (note: no seat ventilation in the R-Line).

The 206TSI R-Line takes premium styling even further with R-Line scuff plates in door apertures, an appealing black roof liner and unique R-Line multifunction sports steering wheel.

For a gloriously light-filled cabin, an optional sunroof is available across the entire Arteon range.





Technology


The Arteon and Arteon Shooting Brake are a showcase for the very latest technological innovation. Drivers will relish the driver assistance features at their disposal, while driver and passengers alike will revel in the huge array of infotainment options at their fingertips.

Every drive is an adventure when you use the head-up display that projects essential driving information onto a glass panel in front of the driver and when using intuitive steering wheel functions.


Occupants in both vehicles are truly spoilt when it comes to infotainment features. Drivers will wonder how they ever did without Volkswagen's impressive Digital Cockpit Pro instrument display once they use it for the first time. It's the perfect complement to the 9.2" Discover Pro navigation system with gesture control and voice control that comes as standard across the entire Arteon range.

Music lovers will love exploring all their favourite entertainment content with App-Connect~, which offers lightning fast data streaming via wired and wireless Apple CarPlay[®] and Android Auto[™].

All of your favourite tracks are brought to life by the Arteon and Arteon Shooting Brake's Harman Kardon Premium sound system. Blending seamlessly with the cabin design, it provides four listening settings – Pure, Chill Out, Live and Energy – for a personalised and completely immersive audio experience.



-App-Connect featuring wireless Apple CarPlay[®] and wireless Android Auto[™] is compatible with the latest versions of iOS and Android, active data service required, optional connection cable (sold separately).





Safety

Volkswagen accepts no compromise when it comes to ensuring driver and passenger safety. With its IQ.DRIVE suite of driver assistance and safety aids, the Arteon and Arteon Shooting Brake bundles together an extensive array of technologies to provide comprehensive peace of mind with every journey.

Among the features contained in IQ.DRIVE is Travel Assist[^], an innovative system that allows for partially automated driving at a range of speeds. Travel Assist[^] can be activated with the press of a steering wheel button and uses sensors, radars and a camera to observe the space around the vehicle. It works in conjunction with Adaptive Lane Guidance[^] and Adaptive Cruise Control[^] (ACC) to provide effortless driving no matter the situation.

You'll be thankful for other safety inclusions in the Arteon and Arteon Shooting Brake when driving on busy streets and attempting to park in tight carpark spaces. Pedestrian Monitoring[^] will first alert the driver and then implement an emergency braking procedure to avoid striking a pedestrian about to cross the vehicle's path, whereas Park Assist[^] takes the frustration out of challenging parking manoeuvres.

Other trusted IQ.DRIVE features are on-hand to ensure optimal occupant safety. Emergency Assist[^] technology provides an escalating series of visual and audible warnings if no steering activity is detected, such as when the driver is incapacitated. The system implements harm reduction measures before performing a safe emergency stop as a last resort.

Driver Fatigue Detection[^] are further IQ.DRIVE inclusions that combine to ensure you reach your destination safely – every time.







Volkswagen Arteon & Arteon Shooting Brake - Colours and Upholstery



Pyrite Silver M



Manganese Grey M



Kings Red PM



Deep Black PE



Kingfisher Blue M¹



Lapiz Blue PM²



Oryx White PL



Titan Black Nappa Leather appointed seats* Standard on Arteon & Arteon Shooting Brake 140TSI Elegance



Mistral Nappa Leather appointed Seats[•] Optional on Arteon & Arteon Shooting Brake 140TSI Elegance



R-Line Black Nappa Leather Appointed Seats* Standard on Arteon & Arteon Shooting Brake 206TSI R-Line






Find your accessories

Volkswagen Genuine Accessories ensures your Volkswagen remains 100% Volkswagen. The extensive range of Arteon and Arteon Shooting Brake Genuine Accessories provides you with the opportunity to adapt your Arteon and Arteon Shooting Brake even more precisely to your individual needs. From transport, exterior and interior solutions to alloy wheels that perfectly complement your Volkswagen.

 Premium roof box 02 Roof rack Universal traffic recorder Premium boot liner

05 Bike carrier 06 Surfboard carrier 07 Ski and snowboard carrier **08** Loading sill film (transparent) **09** Tailgate protective strip (chrome) **10** Door sill protection film **12** All-weather floor mats (rear)

14 Tablet holder 15 Coat hanger 16 Bag hook



































1. Optional accessories at extra cost. Overseas models are shown for illustrative purposes only. The above accessories may have an effect on fuel efficiency. Items such as sports equipment, cargo carriers and bike racks are shown for illustration purposes only. 2. The Volkswagen Universal Traffic Recorder App (UTR App) is only for use in combination with the Universal Traffic Recorder (UTR/Dashcam) of Volkswagen Genuine Accessories. Its capabilities include live viewing, data management, a car finder function and being able to adjust the recorder's settings. All functions of the Volkswagen UTR app require an active data service between the Universal Traffic Recorder and your smartphone. Configurations vary by model (Front only or Front/Rear camera). Consult your local Volkswagen Dealer for further information.





5 years Unlimited Kilometre Warranty

At Volkswagen, we pride ourselves on the highest quality standards that come with German engineering.

We back this commitment with a 5 year unlimited kilometre warranty on all new Volkswagen vehicles*.



1 year **Roadside Assist**

Every new Volkswagen comes with a 1 year Roadside Assist membership[^]

That's 24 hour roadside assistance. emergency accommodation, car rental and towing as well as property and other assistance, all included for added peace of mind.



Volkswagen Care Plans

Volkswagen Care Plans[†] have you covered for your first 3 or 5 scheduled services, providing you savings off the total Assured Service Pricing RRP. It's convenient, hasslefree scheduled servicing easily available for purchase at your local Volkswagen Dealer.



Service Pricing

Assured Service Pricing⁴ gives you the comfort to know the cost of your first 5 scheduled services, when servicing your vehicle at any authorised Volkswagen dealership.

Our Volkswagen dealers have access to the latest diagnostic equipment and tools. Plus, they use Volkswagen Genuine Parts[®] to ensure your Volkswagen stays a Volkswagen.

*Conditions and exclusions apply, see https://www.volkswagen.com.au/en/owners-service/warranty.html. Your rights under this warranty are provided in addition to, and in some cases overlap with, consumer guarantees under the Australian Consumer Law and do not limit or replace them.

*Volkswagen Assist (Roadside Assistance) Conditions and exclusions apply, see https://www.volkswagen.com.au/en/owners-service/service-repairs-parts/roadside-assist.html

Volkswagen Care Plans are available for purchase at https://www.volkswagen.com.au/en/owners-service/care-plans.html or from participating authorised Volkswagen Dealers for Eligible Vehicles and covers standard items as contained in each scheduled service interval only. The service intervals occur every 15,000 KM/12 months (whichever occurs first) for all models except MY18 to current Crafter vehicles and MY21 onwards Amarok vehicles, which are scheduled to occur every 20,000 km/12 months

(whichever occurs first). These Care Plans can only be purchased prior to the first scheduled service and up to 22,500 km/15 months (whichever occurs first) for all models except MY18 to current Crafter vehicles and MY21 onwards Amarok vehicles which is 30,000 km/15 months (whichever occurs first). The timeframe takes effect from when the vehicle is first reported in our system as 'sold'. Discount structure varies by model. For details of what is not included in a scheduled service, please refer to the program terms and conditions.

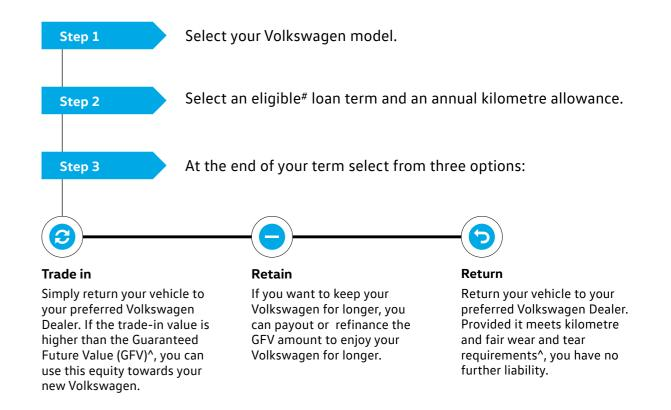
4. Volkswagen Assured Service Pricing is current as at the date the customer obtains a price from the Volkswagen Service Pricing Guide or from a participating authorised Volkswagen dealer and is subject to change without notice. Customers are advised to confirm current pricing on the Volkswagen Service Pricing Guide or with an authorised Volkswagen dealer on the day of each scheduled service. Volkswagen Assured Service Pricing applies to the cost of standard items in each of the first 5 standard scheduled services of your vehicle which are scheduled to occur at every 15,000 km/12 month interval (whichever occurs first) or for MY18 to current Crafter vehicles and MY21 and MY22 Amarok vehicles only, 20,000kms/12 month interval (whichever occurs first). Exclusions and conditions apply. For more details on the eligible models, pricing, items not included and for full terms and conditions, please see https://www.volkswagen.com.au/app/locals/service-pricing-quide. Volkswagen Australia reserves the right to at any time modify or discontinue the Volkswagen Assured Service Pricing program.

Guarantee the minimum future value of your Volkswagen

Naturally we understand that your Volkswagen represents a valuable investment, so we understand that you want to maintain it in premium condition. Volkswagen Choice[^] is a finance program tailored to the requirements of Volkswagen owners by providing assurance around your Volkswagen's future value[^], whilst offering simple monthly instalment financing options. Whether you are selecting your new

Volkswagen Choice[^]

Volkswagen for business or personal use, you can choose the contract term that best suits your requirements. Enjoy the confidence that comes from having locked in a minimum value up front to be attributed to your vehicle at the end of your contract[^]. There are also no account keeping fees with a fixed interest rate.



*Volkswagen Guaranteed Future Value consists of an option to return your vehicle to Volkswagen Financial Services (VFS) ABN 20 097 071 460, Australian Credit Licence 389344, at the end of the term and requires VFS to purchase the vehicle at an agreed price determined by VFS, known as the Guaranteed Future Value (GFV). #Eligible loan terms include 12-60 months, vary by model and are subject to change, ask dealer for more information. At the end of the term, you can elect to: (1) trade-in; (2) return; or (3) retain the vehicle by paying the GFV, which is a lump sum owed to VFS at the end of the loan term after all repayments have been made. You will be liable for any loan contract deficit and additional charges if you exceed the nominated kilometre allowance and/or the vehicle is not in an acceptable condition. Available on new and demonstrator Volkswagen vehicles for selected models. Contact your Official Volkswagen Dealer to verify eligible vehicles for this program. Fleet, government, rental buyers, hire car and chauffeur companies excluded.

Arteon & Arteon Shooting Brake Model Range

140TSI Elegance	206TSI R-Line
Fastback or Shooting Brake	Fastback or Shooting Brake
2.0L 140kW / 320Nm	2.0L 206kW / 400Nm
7-Speed DSG & Front Wheel Drive	7-Speed DSG & 4MOTION
 IQ.DRIVE: Travel Assist with Adaptive Lane Guidance, Front Assist with Pedestrian Monitoring, Lane Assist, Emergency Assist, Adaptive Cruise Control, Park Assist, Front and rear parking sensors, Driver Fatigue Detection^A IQ.LIGHT matrix LED headlights and Premium LED tail lights with dynamic indicators 9.2" Discover Pro navigation system with gesture control and voice control Digital Cockpit Pro 19" Chennai alloy wheels with matching full size alloy spare Power folding mirrors with surround lighting and memory App-Connect including wired & wireless Apple CarPlay and Android Auto~ Comfort Sport seats with Napa Leather appointed trim* Air Care 3-zone climate control with "Touch" front & rear controls Area view 360° camera system Adaptive Chassis Control Easy open & close electric tailgate Ventilated, heated and 12-way electric front seats with driver massage, easy entry and memory Harman Kardon premium sound system Ambient interior lighting with 30 selectable colours DAB+ radio & AM/FM radio bands (Fastback) or DAB+ FM radio band & no AM (Shooting Brake) Head-up display projected on a glass panel 	 20" Nashville alloy wheel Sports seats with integrated headrests and R-Line Carbon Nappa leather appointed trim* Heated and 14-way electric front seats with driver massage, easy entry and memory function Alarm with SAFELOCK deadlocking R-Line Exterior & Interior packages: R-Line front & rear bumpers, R-Line Scuff plates in door apertures, Roof liner black, R-Line multifunction sports steering wheel

Optional Oryx White Pearlescent paint (Metallic, Premium Metallic & Pearl Effect paint is included in the vehicle price)

Optional Panoramic Glass Sunroof

For a comprehensive list of features and specifications, please refer to www.volkswagen.com.au *Leather appointed seats has a combination of genuine and artificial leather, but are not wholly leather. ^Safety technologies are not a substitute for a driver's responsibility for the vehicle. ~App-Connect is compatible for selected apps with the latest smartphone versions of iOS and Andriod, active data service, and connection cable (sold separately) MY23



Arteon

Volkswagen Group Australia Pty Ltd 895 South Dowling Street, Zetland NSW 2017 ABN 14 093 117 876

Printed in Australia July 2022

Publication: VWPARTMY23

Important information

Apple CarPlay[®] is a registered trade mark of Apple Inc. Android Auto[™] is a registered trade mark of Google Inc. Bluetooth[®] is a registered trade mark of Bluetooth SIG Inc.

Volkswagen is distributed by Volkswagen Group Australia Pty Ltd (ABN 14 093 117 876) of 895 South Dowling Street, Zetland NSW 2017. Specifications are as planned at July 2022, for Model Year 2023 and are subject to change without notice or obligation. All information is this specification sheet is correct at the time of publication, however variations may occur from time to time and Volkswagen, in so far as it is permitted by law to do so, shall not be liable in any way as a result of any reliance by any person on anything contained in this brochure sheet. Authorised Volkswagen Dealers will provide up-to-date information on model application, design feature, prices, and availability on request.

Arteon Specifications



Safety and Security

Airbags		
Driver and front passenger airbags	<u> </u>	<u> </u>
Driver's knee airbag	<u> </u>	<u> </u>
Driver and front passenger side airbags	<u> </u>	<u> </u>
Outer rear seat passenger side airbags	<u> </u>	<u> </u>
Curtain airbags, front and rear	S	S
Anti-theft		
Alarm system with interior monitoring and tilt sensor		S
Electronic engine immobiliser	S	S
Body		
Fully galvanised with 12 year anti-corrosion perforation warranty	S	S
Door side impact protection	S	S
Rigid safety cell with front and rear crumple zones	S	S
Brakes		
Automatic flashing brake lights activated in emergency braking situation	S	S
Anti-lock Braking System (ABS)	S	S
Electronic Brake-pressure Distribution (EBD)	S	S
Brake Assist	S	S
Electro-mechanical parking brake	S	S
Auto Hold function	S	S
Multi-collision brake	S	S
Child restraints		
Child seat top tether anchorage points (3)	<u> </u>	<u> </u>
ISOFIX child seat anchorage points, outer rear seats	S	
Head restraints		
Front safety optimised head restraints, longitudinally and height adjustable	S	-
Head restraints integrated into the front seats	_	S
Rear head restraints height adjustable (3)	S	S
Exterior Lighting		
IQ.LIGHT Matrix LED headlights for high and low beam with dynamic light assist, dynamic cornering	S	S
lights, integrated LED daytime driving lights and automatic self- levelling		
Coming / leaving home function	S	S
Low light sensor with automatic headlight function	S	S
LED rear licence plate light	S	S
Premium rear tail lights in LED	S	S
Rear fog lamp	S	S
Locking		
Remote central locking	S	
Remote central locking with SAFELOCK deadlock mechanism	_	S
2 stage unlocking (programmable)	S	S
Automatic locking after takeoff (programmable)	S	S
Keyless Access, keyless entry and starting system including starter button	S	S
One touch lock / unlock for driver	S	S

206TSI R-Line

140TSI Elegano

Safety and Security Cont.

140TSI Elegance 206TSI R-Line

Seat Belts		
Front height adjustable with pre-tensioners and belt force limiters	S	S
Outer rear seat belt pre-tensioners	S	S
Visual and acoustic warning for driver and front seat passenger seat belts not fastened	S	S
Visual indicator for rear seat passenger seat belt status	S	S
3 point seat belts for all passengers	S	S
Traction Control		
Electronic Differential Lock (EDL)		c

Electronic Differential Lock (EDL)	S	S
Anti-Slip Regulation (ASR)	S	S
Electronic Stabilisation Program (ESP)	S	S
Extended Electronic Differential Lock (XDL)	S	S
4MOTION all wheel drive system		S

Exterior Equipment and Styling	140TSI Elegance	206TSI R-Line
Body enhancements		
Chrome radiator grille highlights	S	S
Chrome trim around side window frames	S	S
Chrome lower body side and rear bumper mouldings	S	S
Chrome finish mirror shells	S	-
Body coloured mirror shells	_	S
Front bumper lower chrome highlight	S	_
Rear bumper with single chrome exhaust trims left and right	S	_
R-Line badge in radiator grille and side spears	_	S
R-Line front bumper with lower side air intakes	_	S
R-Line glossy black rear spoiler (Arteon only)	_	S
R-Line rear bumper with dual chrome exhaust trims left and right	_	S
Paint		
Metallic, Pearl Effect or Premium Metallic paint finish	S	S
Oryx White Pearlescent paint finish	0	0
Roof		
Panoramic glass sunroof, electrically slide and tilt adjustable with integrated wind deflector and sunblind (Arteon)	0	0
Glass sunroof, electrically slide and tilt adjustable front half section with electrically operated (perforated) sunblind and integrated wind deflector (Arteon Shooting Brake) (Front grab handles deleted with optional sunroofs.)	0	0
Tinted glass		
Heat insulating tinted glass	S	S
Dark tinted rear side window and rear window glass	S	S
Wheels		
Alloy wheels (Chennai) 19 x 8J with 245/40 R19 AirStop® tyres	S	_
Alloy wheels (Nashville) 20 x 8J with 245/35 R20 AirStop® tyres	_	S
Anti-theft wheel bolts	S	S
Full size matching alloy spare wheel	<u> </u>	S
Low tyre pressure indicator	<u> </u>	S





Comfort and Convenience

ä		
2	SI	
T	ų,	
5	5	đ
e	ž	
п	ž	n
		-

+0TSI

Air conditioning

3 Zone Air Care automatic climate control		S
"Touch" climate control panel front and rear	S	S
Air quality and humidity sensor	S	S
Air cleaning function and allergen filter		S

Cup Holders

Front (2) with cover	S	S
Rear (3) in rear centre armrest	S	S
Bottle holders in door pockets	S	S

Driver Assistance Systems

Driving profile selection	S	S
Adaptive Chassis Control	S	S
Head-up Display shows current speed, sat nav directions and Travel Assist functions	S	S
IQ.DRIVE^	S	S
- Driver Fatigue Detection system	S	S
- Emergency Assist	S	S
- Front Assist with pedestrian monitoring	S	S
- Manoeuvre braking, front & rear	S	S
- Park Assist, parking bay and parallel parking assistance	S	S
- Parking distance sensors, front and rear	S	S
- Speed limiter (programmable)	S	S
- Travel Assist, combining Adaptive Cruise Control with Adaptive Lane Guidance for semi-autonomous driving at low and high speeds	S	S
- Rear View Camera (RVC Plus) with multi-angle views and dynamic guidance lines	S	S
 Area view surround view camera Safety technologies are not a substitute for the driver's responsibility of the vehicle 	S	S
Floor mats		

Front and rear, carpet	S	_
Carpet mats, front and rear with decorative stitching	_	S

Grab handles

Soft fold away grab handles (4) (Front grab handles deleted with optional sunroof)		S

In car entertainment and technology

Discover Pro audio and satellite navigation system 9.2" colour touch screen display with smartphone style HMI, configurable home screen and proximity sensor, Gesture Control, Voice Control, 2D and 3D (bird's eye) map views, car menu with convenience and service settings, security coded		S
DAB+ Digital radio	S	S
AM & FM Radio bands (Arteon only)	S	S
FM Radio band (Arteon Shooting Brake only)	S	S
Harman Kardon premium sound system, 10+1 speaker with subwoofer sound system with 700 W total power output and a digital 16-channel amplifier		S
App-Connect USB-C interface for Apple CarPlay [®] and Android Auto [™] in centre console	S	S
Wireless App-Connect with Apple CarPlay [®] and Android Auto™		S
Bluetooth [®] phone connectivity with contacts display, operation via touch screen audio unit or Multi- Function Display and Bluetooth [®] audio streaming		S
USB-C ports (2) in centre console, Apple [®] compatible & 1 USB in the rear for charging		S

Comfort and Convenience Cont.

206TSI

Digital Cockpit Pro, high resolution 10.25" digital instrument colour display screen with customisable displays	S	S
Comfort indicator function (1 x touch = 3 x flash)	S	S
Interior highlights		
Silver Rise' aluminium decorative inserts in dashboard, centre console and doors	S	S
Chrome highlights to mirror adjustment and power window switches	S	S
Leather covered steering wheel and gearshift knob	S	S
Piano Black trim on gearshift lever surround	S	S
Black headlining and pillar trim		9
Aluminium finish front and rear door scuff plates	S	5
Aluminium finish accelerator and brake pedals	S	S
Interior lighting With time delay, front and rear	<u>S</u>	S
Reading lights, front and rear	S	-
Nedding nghts, nont and real		S
	S	S
LED ambient lighting in front and rear door decorative inlays, customisable in 30 different colours Luggage compartment	S	S
LED ambient lighting in front and rear door decorative inlays, customisable in 30 different colours Luggage compartment	<u>S</u>	S
LED ambient lighting in front and rear door decorative inlays, customisable in 30 different colours Luggage compartment Automatic opening and closing of the tailgate with Easy Open and Close functions	<u>S</u>	
LED ambient lighting in front and rear door decorative inlays, customisable in 30 different colours Luggage compartment Automatic opening and closing of the tailgate with Easy Open and Close functions Load restraining hooks	S	
LED ambient lighting in front and rear door decorative inlays, customisable in 30 different colours Luggage compartment Automatic opening and closing of the tailgate with Easy Open and Close functions Load restraining hooks Luggage compartment light	<u>S</u>	S
LED ambient lighting in front and rear door decorative inlays, customisable in 30 different colours	<u>S</u> <u>S</u> S	S
LED ambient lighting in front and rear door decorative inlays, customisable in 30 different colours Luggage compartment Automatic opening and closing of the tailgate with Easy Open and Close functions Load restraining hooks Luggage compartment light Extendable luggage cover with (2 stage) opening (Arteon Shooting Brake only)	<u>S</u> S S S	S S S S



S Standard O Optional Extra P Available as part of an optional package — Not available

~App-Connect- featuring wireless Apple CarPlay[®] and wireless Android Auto[™] is compatible with the latest versions of iOS and Android, active data service required, optional connection cable (sold separately).
^Safety technologies are designed to assist the driver, but should not be used as a substitute for safe driving practices.

Comfort and Convenience Cont.

140TSI Elegance 206TSI R-Line

Rear seat area

Mirrors Automatic dimming interior rear-view mirror	S	S
Electrically heated and adjustable exterior mirrors	<u> </u>	<u> </u>
Turn indicators with LED technology integrated in exterior mirrors	<u>S</u>	<u>S</u>
Remote electrically foldable door mirrors, door mirror puddle lights and reverse activated kerb-view		
adjustment on passenger's door mirror	S	S
Mirror memory in conjunction with seat memory function	S	S
Power steering		
Electro-mechanical, vehicle speed and steering input sensitive	S	S
Progressive steering	S	S
Seating		
Comfort sport front seats with electric 12-way adjustment including electric lumbar suppport with driver's massage, Easy Entry/Easy Exit and memory function	S	_
Sport front seats with electric 14-way adjustment including seat depth adjustment, electric lumbar suppport with driver's: massage, Easy Entry/Easy Exit and memory function	_	S
Heated front and outer rear seats	S	S
Ventilated front seats	S	
Split and flat folding (40/60) rear seat and backrest with ski port	S	S
Steering wheel		
3 spoke leather covered steering wheel	S	
3 spoke leather covered steering wheel with R-Line badge		S
Steering wheel mounted gearshift paddles	S	S
Audio, telephone, voice control and IQ.DRIVE "Touch" controls	<u> </u>	<u> </u>
Height and reach adjustable steering wheel	S	S
Storage		
Centre console storage compartment	S	S
Chillable glove box with illumination	S	S
Coin tray and 12 volt socket in console	S	S
Driver's side dashboard compartment with lid	<u> </u>	<u> </u>
Door pockets, front and rear	<u> </u>	<u> </u>
Front seat backrest storage pockets	<u> </u>	<u>S</u>
Compartment with lid in roof console	S	S
Transmission		
Gearshift recommendation indicator	<u> </u>	<u> </u>
7 speed Direct Shift Gearbox (DSG) with sport mode and Tiptronic function	S	S
Upholstery		
Nappa leather appointed seat upholstery	S	
Sport front seats in Carbon Nappa leather appointed seat upholstery with integrated headrest, R-Line logo and decorative stitching Leather appointed seats has a combination of genuine and artificial leather, but are not wholly leather	_	S
Wipers		
2 speed wash/wipe windscreen wipers	S	S
Heated washer jets	S	S
Rain sensor	S	S
Rear window with wash/wipe and intermittent wipe (Arteon Shooting Brake)	S	S

Comfort and Convenience Cont.

140TSI Elegance 206TSI R-Line

S

Vanity mirrors		
Driver's and passenger's side vanity mirrors	<u></u>	S
lluminated on driver's and passenger's side		S
Windows Power front / rear, with roll-back function and one touch up-down	<u></u>	<u> </u>
Remote operated convenience close and open feature	<u></u>	S
12V socket		
Centre console	<u></u>	S

Arteon 206TSI R-Line DSG

Arteon 206TSI R-Line DSG with Optional Panoramic Glass Sunroof

100

Volkswagen Arteon & Arteon Shooting Brake - Colours and Upholstery



Pyrite Silver M



Manganese Grey M



Kings Red PM



Deep Black PE



Kingfisher Blue M



Lapiz Blue PM



Oryx White PL



Titan Black Nappa leather appointed seat upholstery*



Mistral Nappa leather appointed seat upholstery*



R-Line Black Carbon Nappa leather appointed seat upholstery*



Technical Specifications

	140TSI Elegance Arteon & Arteon Shooting Brake	206TSI R-Line Arteon & Arteon Shooting Brake
Engine	2.0 litre TSI	2.0 litre TSI
Туре	4 cylinder inline turbo petrol with engine Start/Stop system with brake energy recouperation*	4 cylinder inline turbo petrol with engine Start/Stop system with brake energy recouperation'
Installation	Front transverse	Front transverse
Cubic capacity, litres/cc	2.0 / 1984	2.0 / 1984
Bore/stoke, mm	82.5 / 92.8	82.5 / 92.8
Max power, kW @ rpm	140 @ 4200-6000	206 @ 5000 - 6500
Max torque, Nm @ rpm	320 @ 1500-4100	400 @ 2000 - 4900
Exhaust emission control	Three-way catalytic converters with Lambda control; Exhaust gas recirculation, Otto particulate filter.	Three-way catalytic converter with Lambda control; Exhaust gas recirculation, Otto Particulate filter.
Fuel type (Recommended)	Premium unleaded 95 RON minimum	Premium unleaded 98 RON minimum
Fuel tank capacity, approx. litres	66	66
Transmission	7 Speed DSG	7 Speed DSG
Driven wheels	Front wheel drive	4MOTION
Diven wheels		410101
Performance ^{#^}		
0 – 100km/h, seconds	7.9 (8.0)	5.5 (5.6)
Fuel consumption**^		
Combined, L/100km	5.8 (6.0)	7.4 (7.5)
Urban, L/100km	7.3 (7.5)	9.8 (9.9)
Extra Urban, L/100km	4.9 (5.1)	6.0 (6.1)
CO2 emission, g/km	144 (144)	236 (236)
Running Gear		
Suspension - Front Axle	Independent, MacPherson struts with lower wishbones and coil springs & Anti-Roll Bar	Independent, MacPherson struts with lower wishbones and coil springs & Anti-Roll Bar
Suspension - Rear Axle	Independent, four-link with coil springs & Anti-Roll Bar.	Independent, four-link with coil springs & Anti-Roll Bar.
Steering	Electro-mechanical progressive power steering.	Electro-mechanical progressive power steering.
Brakes - Front	Ventilated Discs	Ventilated Discs
Brakes - Rear	Discs	Discs
Turning circle, metres	11.9	11.9
Weights [^]		
Tare Mass Kg`s	1666 (1684)	1777 (1799)
Towbar Capacity		
Braked kg	1800 (1800)	2200 (2200)
Unbraked kg	750 (750)	750 (750)
UTIDI akeu ky	/50 (750)	/50 (/50)

^(Arteon Shooting Brake specific figures in brackets) *The Start/Stop system is designed to reduce fuel consumption and CO2 emissions. It achieves this by automatically switching off the engine while the vehicle is stationary and then starting it again automatically when the driver wants to drive off.

There are certain operating conditions where the Start/Stop system is deactivated (e.g. during engine warm-up), please refer to the owner's manual for full operating information.

Please note figures are sourced from overseas data where equipment levels by model variant may vary.

** Fuel consumption figures according to Australian Design Rule (ADR) 81/02.

The driving style, road and traffic conditions, environmental influences, fitment of accessories and vehicle condition can in practice lead to consumption figures which may differ from those calculated with these standards.

Technical Specifications

	140TSI Elegance Arteon & Arteon Shooting Brake	206TSI R-Line Arteon & Arteon Shooting Brake
Exterior Dimensions [^]		
Overall length mm	4866 (4866)	4866 (4866)
Width mm	1871 (1871)	1871 (1871)
Height mm	1444 (1445)	1444 (1445)
Wheelbase mm	2841 (2841)	2841 (2841)
Track mm - Front**	1587	1587
Track mm - Rear**	1577	1577
Luggage Area Dimensions ^{^#}		
Volume		
Rear seat upright L	563 (565)	563 (565)
Rear seat folded L	1557 (1,632)	1557 (1632)
Floor length, rear seat upright mm	1181	1181
Floor length, rear seat folded mm	2092	2092

^ (Arteon Shooting Brake specific figures in brackets)
 # Please note figures are sourced from overseas data where equipment levels by model variant may vary.



Arteon 206TSI R-Line DSG with Optional Panoramic Glass Sunroof

110

Glossary

4MOTION[^]

An all-wheel drive system that provides the best possible traction at all road speeds, in all weather and road conditions. An electronically controlled multi-plate clutch directs torque to the axle with the best traction.

When operating under a relatively low load or when coasting, power is primarily distributed to the front axle, thus saving fuel. However, the rear axle can be variably engaged in fractions of a second whenever necessary, even before any wheel starts to slip and therefore reducing the potential for a loss of traction. The wheels of the Arteon are prevented from spinning even when driving off and accelerating.

Activation of the multi-plate clutch is based primarily on the engine torque demanded by the driver. In parallel, a system within the all-wheel drive control unit evaluates such parameters as wheel speeds and steering angle.

Adaptive Chassis Control

The electrically controlled dampers of adaptive chassis control constantly adjust to the road conditions, the driving situation and driver's requirements. Selected via and integrated within the functionality of the Driving Profile Selection, the driver can choose between three damper settings – Normal, Comfort and Sport.

Starting from the normal setting, the driver can change the basic character of the car towards sporty or more comfort-oriented driving. In each setting, the adaptive chassis control adjusts the damping to the particular driving situation (up to one thousand times per second) which means it offers an optimum level of driving comfort and enjoyment at all times. Particularly on windy roads and poor surfaces, using adaptive chassis control offers sporty and yet comfortable driving.

Adaptive Cruise Control (ACC)

Adaptive Cruise Control (ACC) is an extension of the conventional cruise control system with advanced capabilities based on a radar sensor. When ACC is activated, the vehicle automatically brakes and accelerates to a speed and distance set by the driver.

If the Arteon approaches a slower vehicle, the ACC brakes the car to the same speed and maintains the pre-selected distance. Even when a vehicle pulls into the same lane in front of you or slows, your vehicle is automatically decelerated to the pre-selected distance. If the vehicle ahead moves out of your lane, the Arteon then accelerates up to the preset desired speed.

Deceleration of the vehicle may take place via intervention in the engine management system. If deceleration via engine torque is not sufficient, brake intervention takes place, braking the vehicle to a standstill if the traffic situation necessitates. ACC can be reactivated automatically by depressing the accelerator pedal.

The dynamics of the ACC system can by individually varied by selecting one of the driving programs from the driver profile selector.

Adaptive Cruise Control (ACC) cannot replace the driver's attentiveness. The driver is still legally responsible for the vehicle and must monitor the speed and distance in relation to other vehicles. The ACC system should not be used on winding roads or in adverse weather conditions such as heavy rain.

Anti-lock Braking System (ABS)

When braking, wheel speed sensors measure the road wheel speed and should one or more wheels start to lock the ABS system reduces brake pressure to that wheel. This prevents the wheels from locking during heavy or emergency braking, enabling the vehicle to remain steerable.

Anti-Slip Regulation (ASR)

ASR improves driving and steering characteristics by preventing the driven wheels from spinning under acceleration. When a difference in driving wheel speed is detected (i.e. when one wheel starts to spin due to differences in road surfaces, e.g. due to water or dirt) the system automatically reduces engine torque. ASR is a switchable traction control system.

Auto Hold function

As soon as the vehicle comes to a complete stop, the ABS hydraulic unit stores the vehicles final braking pressure. So even when you take your foot off the brake pedal, all four wheels brakes remain applied, providing increased comfort in stationary traffic. This function is released automatically when you drive off again.

Brake Assist

During emergency braking, Brake Assist aids the driver by increasing the brake pressure automatically to a level exceeding the locking limit. The ABS is thus quickly brought into the operating range, which enables maximum vehicle deceleration to be achieved.

Direct Shift Gearbox (DSG)

DSG is a manual gearbox in which the gearshifts are controlled electronically. What makes the DSG unique is that it has 2 separate gear sets operated by 2 clutches.

The benefit of 2 gear sets and 2 clutches is that one gear set and clutch is engaged driving the vehicle with the second disengaged clutch having already pre-selected the next gear awaiting for power to be transferred. As the next gear has already been pre-selected prior to power being applied, the gear change only takes 3-4 100ths of a second. There is virtually no interruption to power, traction or acceleration.

The DSG also offers Tiptronic gear selection and sports mode.

Driving Profile Selection

Driving profile selection provides the driver with a wide-ranging choice of settings that can be made to the vehicle according to the driver's preferences. The driver has the option of choosing between the following driving profiles: Normal, Sport, Eco and Individual. The Normal profile offers a comfortable but dynamic driving style. Sport provides faster response of the accelerator pedal and steering while the DSG switches to Sport mode. Eco mode has been designed to enhance fuel efficiency by adapting engine performance, earlier gearshift points and consumption-optimised control of the air conditioning system. The Individual setting allows the driver to separately set various parameters including steering, engine, Adaptive Cruise Control (ACC) and air conditioning.

Glossary

Electronic Brake-pressure Distribution (EBD)

Electronic, more sophisticated means of regulating the ratio of front/rear brake pressure. Settings are varied according to driving and load conditions to ensure each wheel is braked to the optimum extent.

Electronic Differential Lock (EDL)

EDL improves driving and steering characteristics when accelerating on road surfaces where each wheel has a different degree of traction. The system operates automatically and is combined with the ABS system. Using the ABS wheel sensors, EDL monitors the speed of the individual driving wheels. When a difference in driving wheel speed is detected (i.e. when one wheel starts to spin due to differences in road surfaces, e.g. due to water or dirt) the system brakes the spinning wheel, transferring engine power to the wheel with the best traction.

Electronic Stabilisation Program (ESP)

ABS and ASR traction control systems are integrated into the Electronic Stabilisation Program (ESP). In short, ESP helps ensure that the vehicle goes where you steer it even in extreme driving conditions. The ESP system constantly compares the actual movement of the vehicle with pre-determined values and should a situation arise where the vehicle starts to skid, ESP will apply the brakes to individual wheels and automatically adjust the engine's power output to correct the problem. ESP prevents the vehicle from losing control when trying to avoid an accident, for example. It also reduces the effects of understeer or oversteer.

Emergency Assist

When using Travel Assist, Emergency Assist monitors the driving characteristics and recognises, within the limits of the system, if the driver suddenly becomes incapable of driving (due to the vehicle not being controlled).

Emergency Assist detects a lack of activity on the part of the driver and issues repeated visual and acoustic warnings and initiates a quick jolt of the brakes to request the driver to take control of the vehicle.

If the driver remains inactive, the system automatically controls acceleration, braking and steering to slow the vehicle down and keep it in the lane. If there is sufficient stopping distance, the system decelerates the vehicle to a complete stop and switches on the electronic parking brake automatically.

When Emergency Assist is actively controlling the vehicle, the hazard warning lights are switched on and the vehicle performs a slight snaking motion within its lane to warn other road users. Ideally this will prevent a collision, or at least reduce its severity.

Emergency Assist cannot replace the driver's attentiveness. The driver is still legally responsible for the vehicle and must monitor the speed and distance in relation to other vehicles. Emergency Assist utilises both the Adaptive Cruise Control (ACC) and Lane Assist driver assistance systems. The ACC system should not be used on winding roads or in adverse weather conditions such as heavy rain. The system will not work if there are no recognisable lane markings. The camera vision can be reduced by rain, snow, heavy spray or oncoming lights. This and vehicles in front of you can lead to the lane markings not being recognised by the Lane Assist system.

Extended Electronic Differential Lock (XDL)

XDL is an extension of the Electronic Differential Lock (EDL) function. When cornering, XDL responds to the load relief at the front wheel on the inside of a corner. The ESP hydraulics are used for the XDL to apply pressure to the wheel on the inside of the corner in order to prevent wheel spin. This improves traction and reduces the tendency to understeer. As a direct result of the one-sided and precise braking pressure, cornering is sportier and more accurate.

Driver Fatigue Detection

The driver Fatigue Detection system automatically analyses the driving characteristics and if they indicate possible fatigue, recommends that the driver takes a break. The system continually evaluates steering wheel movements along with other signals in the vehicle on motorways and others roads at speeds in excess of 60 km/h, and calculates a fatigue estimate. If fatigue is detected, the driver is warned by information in the Multi-function Display and an acoustic signal. The warning is repeated after 15 minutes if the driver has not taken a break.

Fatigue Detection cannot replace the driver's attentiveness. The driver is still legally responsible for the vehicle and therefore determining whether or not they are fit to drive. A driving time of 15 minutes is required in order to assess the driver correctly. The functionality of the system is restricted given a sporty driving style, winding roads and poor road surfaces.

Front Assist with Pedestrian Monitoring function

The Front Assist ambient traffic monitoring system uses a radar sensor to detect critical distance situations and thus help to shorten the braking distance, reducing the risk of a rear-end collision.

The traffic ahead is monitored constantly by the radar at the front. If a vehicle is detected ahead of you in the lane, the distance and the speed relative to it are calculated. If the gap is closing too fast, Front Assist initially warns the driver by means of an audible as well as a visual signal. At the same time, the brake pads are brought into contact with the brake discs and the sensitivity of the Brake Assist is increased. This primes the braking system for a possible emergency stop. Furthermore, an automatic jolt of the brakes warns the driver of the danger. If the driver also fails to react to the warning jolt, Front Assist brakes automatically, helping to avoid a collision or reduce the severity of the accident.

At vehicle speeds below 30km/h, the system monitors the area ahead of the car for vehicles which might present a threat of collision. If a collision is likely, the brakes are first pre-charged and makes the Brake Assist system is made more sensitive: if the driver should notice the risk, the car is ready to respond more quickly to their braking action. However, if the driver still takes no action and a collision becomes imminent, emergency braking is independently applied. If the driver intervenes to try to avoid the accident, either by accelerating hard or by steering, the system will deactivate and allow the driver to complete the avoidance manoeuvre.

Pedestrian Monitoring is an extension of the Front Assist monitoring system. The system uses a radar sensor in the radiator grille to monitor the area in front of the vehicle and within the limits of the system, register certain situations, for example a pedestrian stepping onto the road suddenly. The system then gives an immediate acoustic and visual signal to warn the driver. If the driver does not brake, the system initiates a jolt of the brake as a warning about the critical situation, while at the same time preparing for hard braking. If the driver fails to react, the system automatically performs emergency braking, within system limits. Ideally this will prevent a collision, or at least reduce its severity.

Front Assist with Pedestrian Monitoring cannot replace the driver's attentiveness. The driver is still legally responsible for the vehicle and must monitor the speed and distance in relation to other vehicles.

Glossary

Lane Assist

Lane Assist is a lane departure warning system that is designed to help reduce the likelihood of the vehicle leaving the road or crossing into on oncoming lane and therefore the risk of accident as a result of driver distraction or a lapse in concentration.

The Lane Assist system monitors the road ahead with the aid of a camera (located near the interior rear-view mirror) which recognises lane markings and evaluates the position of the vehicle at speeds above 60km/h. If the vehicle starts to leave the lane, the Lane Assist system takes corrective steering action. If this is not sufficient the driver is warned about the situation by a steering vibration. Additionally, if no active steering movements by the driver are recognised, a message will appear in the Digital Cockpit Pro in conjunction with a warning tone. The corrective steering function can be overridden by the driver at any time and the system does not react if the turn indicator is set before crossing a lane marking.

Lane Assist cannot replace the driver's attentiveness. The driver is still legally responsible for the vehicle and therefore staying in the lane at all times. The system will not work if there are no recognisable lane markings. The camera vision can be reduced by rain, snow, heavy spray or oncoming lights. This and vehicles in front of you can lead to the lane markings not being recognised by the Lane Assist system. The Lane Assist system does not activate at a vehicle speed of less than 65km/h.

Manoeuvre braking

Manoeuvre braking assists the driver to avoid or reduce damage in a potential collision by initiating emergency braking. It supports the driver during forward and reverse manoeuvring in a speed range of a maximum 10 km/h. If the risk for an accident is recognised, emergency braking is initiated to minimise possible damage.

Manoeuvre braking cannot replace the driver's attentiveness. The driver is still legally responsible for the vehicle. The object must be detected by the sensors. If the driver notices a risk that pedestrians, other vehicles or objects could be damaged they need to react accordingly and stop the vehicle.

Multi-collision brake

The multi-collision brake has been designed to provide effective assistance for the driver in the moments after an accident. Multi-collision brake triggers automatic controlled braking once an initial collision has been detected so as to reduce the intensity of further accidents after a collision and can help prevent follow-on collisions with oncoming traffic.

The triggering of the multi-collision brake is based on a collision being detected by the airbag sensors. The ESP control unit limits the deceleration of the vehicle by the multi-collision brake to a defined value and vehicle speed. The vehicle can still be controlled by the driver, even when automatic braking is taking place. The driver can interrupt the multi-collision braking at any time by accelerating or braking even more strongly.

Park Assist

The third generation Park Assist system actively helps the driver when entering or reversing into 90° parking bays, as well as reversing into and driving out of parallel parking spaces. The system works by using sensors mounted either side of the front and rear bumpers together with parking distance sensors front and rear. To park, the driver simply presses the Park Assist button to select the type of parking manoeuvre and uses the appropriate indicator as the car slowly passes the potential parking space. Sensors scan the size of the parking space as the car is driven past and the driver is alerted if the parking space is big enough. If there is sufficient space, the driver stops the car, selects the correct gear and lets go of the steering wheel.

Park Assist will alert the driver of the intended path and subsequently the appearance of obstacles in the Digital Cockpit Pro, within the driver's field of vision. Park Assist then actively supports the driver by taking over the steering control and parks the vehicle in the available space using the ideal course, if necessary with several moves. The driver can however take over the control of the steering at any time and end the automatic parking procedure.

Park Assist cannot replace the driver's attentiveness. The driver is still legally responsible for the vehicle. If the driver notices a risk that pedestrians, other vehicles or objects could be damaged or if they are uncertain of the risk, they will need to react accordingly and stop the vehicle, ending the function.

Travel Assist

Travel Assist is an assistance system for partly automated driving. At the push of a button, Travel Assist can support the driver in monotonous and tiring driving situations commonly encountered on long motorway journeys. This system combines the functions of Adaptive Cruise Control (ACC), Lane Assist with adaptive lane guidance and Side Assist to accelerate, brake and maintain the vehicles position within its lane. The capacitive steering wheel can detect whether the driver's hands are on the steering wheel in readiness to steer the vehicle and will issue a visual and audible warning when not detected.

Travel Assist cannot replace the driver's attentiveness. The driver is still legally responsible for the vehicle and must monitor the speed and distance in relation to other vehicles. Travel Assist has been developed for use only on motorways. The ACC system should not be used on winding roads or in adverse weather conditions such as heavy rain. The system will not work if there are no recognisable lane markings. The camera vision can be reduced by rain, snow, heavy spray or oncoming lights. This and vehicles in front of you can lead to the lane markings not being recognised by the Lane Assist system.

Arteon

Volkswagen Group Australia Pty Ltd 895 South Dowling Street, Zetland NSW 2017 ABN 14 093 117 876

Printed in Australia July 2022

Publication: VWPARTSPMY23

Important Information

Apple CarPlay[®] is a registered trademarks of Apple Inc. Android Auto[™] is a registered trademark of Google Inc. Bluetooth[®] is a registered trademark of Bluetooth SIG Inc.

Volkswagen is distributed by Volkswagen Group Australia Pty Ltd, 24 Muir Road Chullora, NSW 2190. ABN 14 093 117 876. Specifications are as planned at July 2022, for Model Year 2023 and are subject to change without notice or obligation. All information is this specification sheet is correct at the time of publication, however variations may occur from time to time and Volkswagen, in so far as it is permitted by law to do so, shall not be liable in any way as a result of any reliance by any person on anything contained in this specification sheet. Authorised Volkswagen dealers will provide up-to-date information on model application, design feature, prices and availability on request.